

# **Domestic Sentiment Tracker: November 2023**

Published: Fieldwork Period: 21<sup>st</sup> November 2023 1<sup>st</sup> to 7<sup>th</sup> November 2023

UK Results





- **1.** Current General Sentiment (slides 6-8)
- 2. Trip Intentions: UK and Overseas (slides 9-20)
- **3.** The Next Trip: Overnight and Day Trips (slides 21-30)
- 4. Past UK and Overseas Trips (slides 31-34)
- 5. Overnight Business Trip Intentions\* (slides 35-36)
- 6. Methodology & Further Data (slides 37-39)



# Introduction

- VisitEngland, VisitScotland and Visit Wales have commissioned a Domestic Sentiment Tracker to understand the impact of major events, such as the cost of living crisis, on the UK public's intent to take overnight trips, both within the UK and abroad.
- The survey addresses areas, such as: current attitude to travel (incl. concerns around travel and reassurances needed from the tourism sector), intentions of UK residents to travel for day trips, short breaks and holidays, when they plan to book and when they plan to go on their trip, as well as the destination, type of location and accommodation for their intended trip.
- This tracker is based on a UK nationally representative sample of 1,500 adults aged 16+, with additional boosts for Scotland and Wales.
- Fieldwork tends to take place at the start of each month and this wave's fieldwork was conducted between 1<sup>st</sup> to 7<sup>th</sup> November 2023.
- The results (both, reports and data tables) are made publicly available and updated each wave at the following website:

https://www.visitbritain.org/domestic-sentiment-tracker



# **Definitions used within this report**

In this report, we look at the behaviour and attitudes of a number of separate audiences depending on when they intend to take an overnight domestic trip.

- November to December 2023 Intenders: Residents of the UK who claim their next domestic overnight trip will take place between <u>November to December 2023</u>
- January to March 2024 Intenders: Residents of the UK who claim their next domestic overnight trip will take place between <u>January to March 2024</u>

We also segment respondents by life stage and use the following definitions:

- Pre-Nesters: Aged 16-34 without children in household
- Families: Aged 16-64 with children in household
- Older Independents: Aged 35-64 without children in household
- Retirement age: Aged 65+



# **November 2023: Scorecard of Key Metrics**

Key Metrics	November 2023	Change since October 2023
% of UK adults stating 'WORST IS STILL TO COME' regarding the cost of living crisis	47%	+1%
Proportion intending a UK overnight trip at any point in the next 12 months	77%	-1%
Proportion intending an overseas overnight trip at any point in the next 12 months	61%	+1%
Preference for UK over overseas in the next 12 months (vs past 12 months)	31%	-2%
Took a domestic overnight trip in the past 12 months (November 2022 – October 2023)	64%	-3%
Net proportion of UK trips in the next 12 months vs the last 12 months [% 'more' minus % 'fewer' trips]	8%	+4%*
Net proportion of overseas trips in the next 12 months vs the last 12 months [% 'more' minus % 'fewer' trips]	-6%	+12%*
Reduce the number of UK overnight trips due to cost of living crisis [NET 'fewer', 'not go', 'go day trips instead']	27%	-2%
Reduce the number of day trips due to cost of living crisis [NET 'fewer', 'not go on day trips']	33%	=
Top 3 barriers to taking a UK overnight trip in the next 6 months	1 <sup>st</sup> Rising cost of living; 2 <sup>nd</sup> UK weather 3 <sup>rd</sup> Personal Finances	None



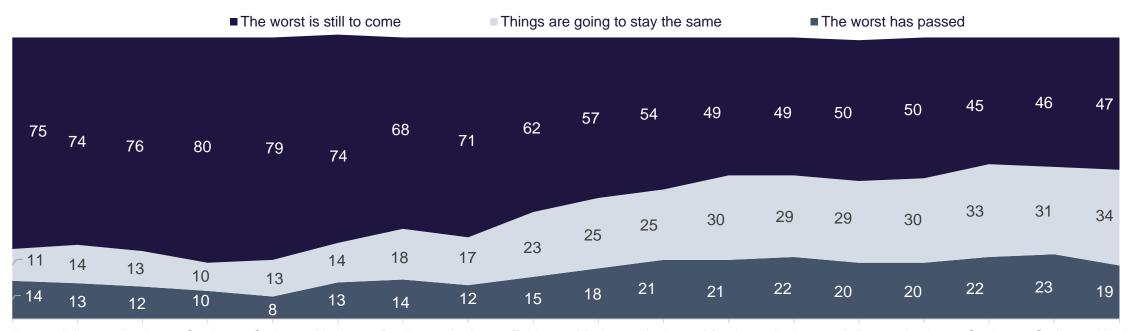


# **1. Current General Sentiment**



## Fewer than half of respondents think 'the worst is still to come' in relation to the cost-of-living crisis, in line with recent months

#### Figure 1. Perception of the situation with regards to cost of living crisis, Percentage wave-on-wave, UK



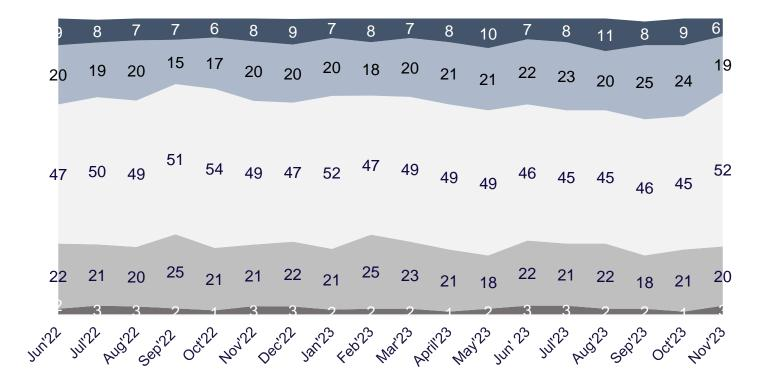
Jun'22 Jul'22 Aug'22 Sep'22 Oct'22 Nov'22 Dec'22 Jan'23 Feb'23 Mar'23 Apr'23 May '23 Jun' 23 Jul'23 Aug'23 Sep'23 Oct'23 Nov'23 19th Oct: 16th Nov: 14th Dec: UK 18th Jan: UK 15th Feb: 22nd 19th April: 24th May: 22nd June: 19th July: 20<sup>th</sup> Jul: 17<sup>th</sup> Aug: 14<sup>th</sup> Sep: 20<sup>th</sup> 22<sup>nd</sup> Jun: 20<sup>th</sup> Sept: 15<sup>th</sup> Nov: UK inflation Fuel, milk UK inflation UK inflation UK inflation UK inflation inflation eases UK March: UK UK August: inflation fell inflation falls UK Inflation Inflation hits 10.1%; inflation to 10.5%; 2<sup>nd</sup> inflation inflation Inflation Inflation fell rate up to eases to Inflation to 6.7% in rose to and edgs eases to rate down sharply to 20<sup>th</sup> Oct: Liz 10.1%, 9.9% but 40-year steepest up to 10.7% but Feb: Bank of eases to jumps to fell to to 8.7% in remained to 7.9% in rate falls 4.6% in August shoppers remains close Truss 11.1%. 10.1% 10.4% due10.1% in high of increases remains England sharply to October -June April unchanged feel the to 40-year resigns; 25th 41-year close to 41-6.8% in 9.1% in 40 expects at 8.7% in to veg March lowest level Oct: Rishi inflation hit hiah hiah recession 'to shortages July vears year high May in 2 years Sunak UK's be shorter and new prime less severe' minister **BVa** BDRC

VisitEnglan

Question: Q7b: And now regarding the 'cost of living crisis' in the UK and the way it is going to change in the coming few months, which of the following best describes your opinion? Base: All respondents. November 2023 = 1,755

## Due to the cost-of-living crisis, most of UK adults (72%) are either 'cautious and being very careful' (52%) or have been 'hit hard and are cutting back' (20%)

#### Figure 2. Feelings about situation during the 'cost of living crisis', Percentage, UK



- I'm one of the lucky ones better off than before the crisis
- I'm alright the 'cost of living crisis' has not really affected me and confident it won't
- I'm cautious things are OK but I feel I have to be very careful
- I've been hit hard no option but to cut back on spending
- Although I've been hit hard and should cut back, I'll spend today and let tomorrow look after itself



Question: Q17: There has been a lot of talk about how the 'cost of living crisis' has affected people's financial circumstances. If you had to choose, which ONE of the following statements would best describe your feelings about your own situation, right now? Base: All respondents. November 2023 = 1,755.

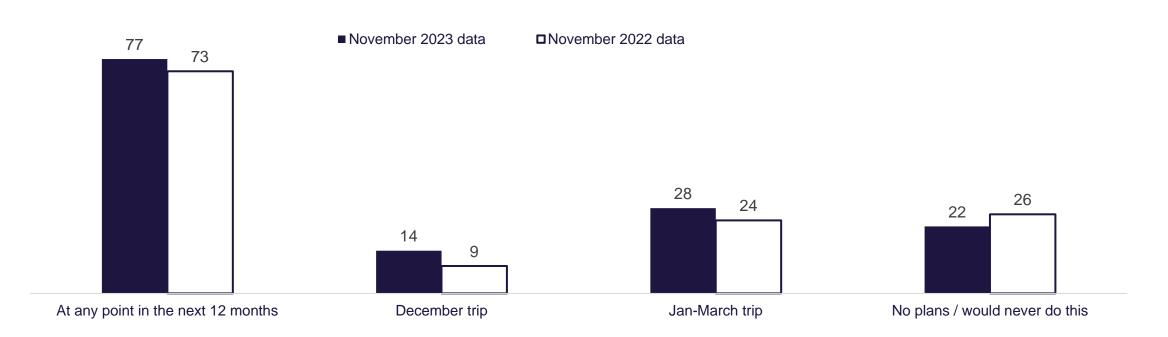


# **2. Trip Intentions: UK and Overseas**



## **Overnight domestic trip** intentions are above the levels anticipated back in November 2022, 77% planning a trip in the next 12 months compared to 73% a year earlier

Figure 5. Proportion anticipating going on <u>any</u> overnight UK trips, Percentage, November 2023, UK

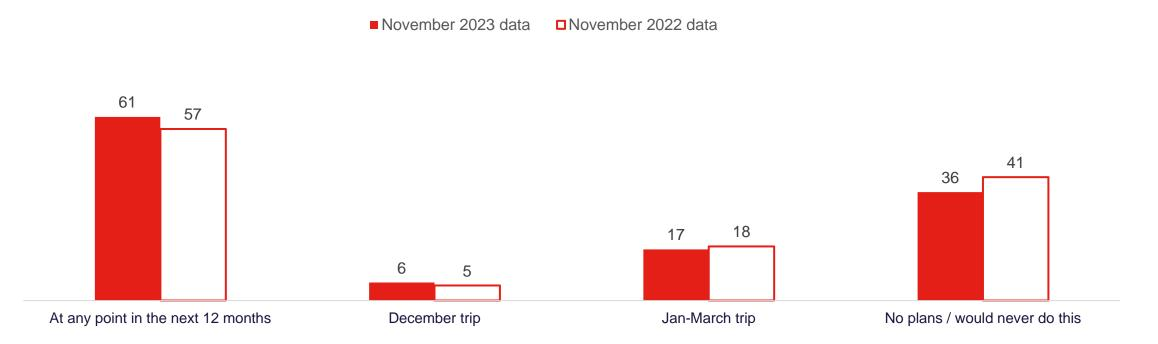


Question: QVB2a. Thinking of your next UK holiday or short break, when are you likely to go on this trip? QVB2b. And when else do you anticipate going on a UK holiday or short break? Base: All respondents. November 2022= 1,776, November 2023 = 1,755. Note: Multiple choice question. Totals may exceed 100% as some respondents anticipate taking multiple trips across several time periods.



## For <u>overnight overseas trips</u>, intentions are also above 2022 levels, 61% planning an overseas trip in the next 12 months compared to 57% the year before

Figure 5b. Proportion anticipating going on any overnight overseas trips, Percentage, November 2023, UK

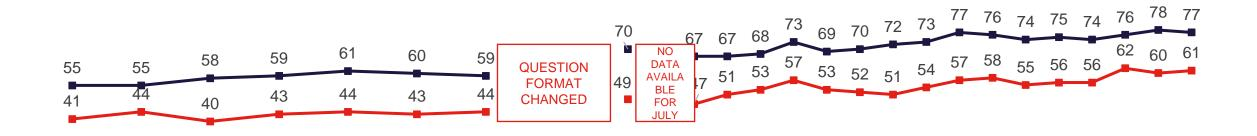


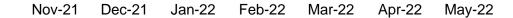
Question: QVB2c. Thinking of your next OVERSEAS holiday or short break, when are you likely to go on this trip? QVB2d. And when else do you anticipate going on an overseas holiday or short break? Base: All respondents. November 2022 = 1,776, November 2023 = 1,755. Note: Multiple choice question. Totals may exceed 100% as some respondents anticipate taking multiple trips across several time periods.

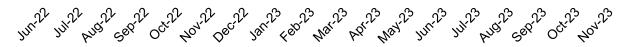


# Both long term domestic and overseas overnight trip intentions remain relatively stable over the last three waves

Figure 6. Proportion anticipating going on any overnight UK and overseas trips in the NEXT 12 MONTHS, Percentage, November 2023, UK







Question: QVB2a. Thinking of your next UK holiday or short break, when are you likely to go on this trip? QVB2b. And when else do you anticipate going on a UK holiday or short break? QVB2c. Thinking of your next OVERSEAS holiday or short break, when are you likely to go on this trip? QVB2d. And when else do you anticipate going on an overseas holiday or short break? Base: All respondents November 2023 = 1,755. Note: Multiple choice question. Totals may exceed 100% as some respondents anticipate taking multiple trips across several time periods.



## At a 'net level', the number of intended domestic trips by UK adults is above those taken in the last 12 months – overseas intentions have improved but are still below

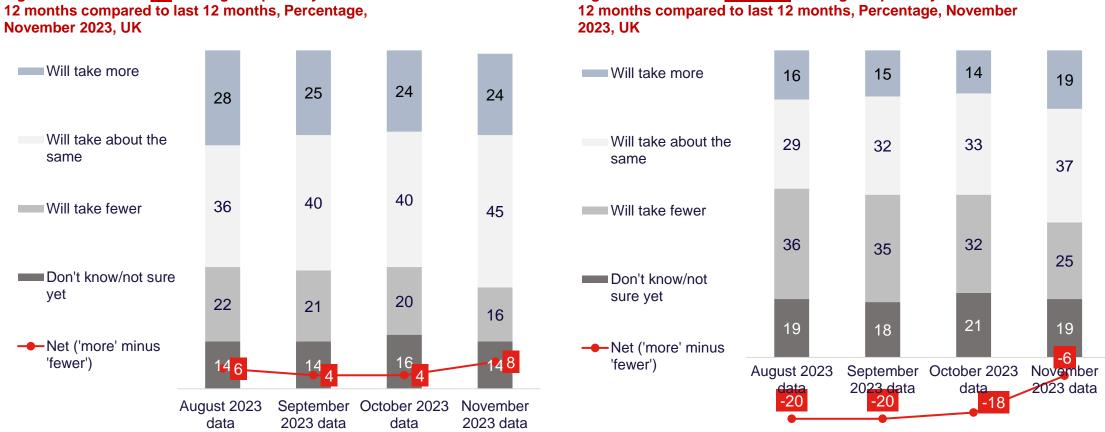


Figure 8. Number of Overseas overnight trips likely to take in next



Question: VB1a. Thinking about the next 12 months, are you likely to take more, fewer or about the same number of UK and overseas holidays/short breaks than you took in the last 12 months? Base: All respondents. November 2023 = 1,755.

Figure 7. Number of UK overnight trips likely to take in next

# 31% of respondents indicated they are more likely to choose a trip in the UK than overseas, compared to the last 12 months – the top reason being 'UK holidays are easier to plan' (58%)

#### Figure 9. Difference in short break/holiday choices in the next 6 months compared to last 12 months, Percentage, November 2023, UK

More likely to choose UK than overseas	More likely to choose overseas than UK	Broadly the same as past 12 months	Don't know/It depends on the situation
31	26	27	16

#### **TOP 5 reasons for UK preference**

- 1. UK holidays are easier to plan (58%)
  - 2. UK holidays are cheaper (53%)
  - 3. Shorter / quicker travel (51%)
- 4. To avoid long queues at airports/cancelled flights (44%)
  - 5. Uncertainty around restrictions overseas (28%)

#### **TOP 5 reasons for Overseas preference**

- 1. Better weather (54%)
- 2. I want to visit new places/experience new cultures (43%)
- 3. I'm prioritising overseas trips after missing out in the last few years (28%)
  - 4. Overseas holidays are cheaper (26%)
    - 5. To visit friends or relatives (22%)

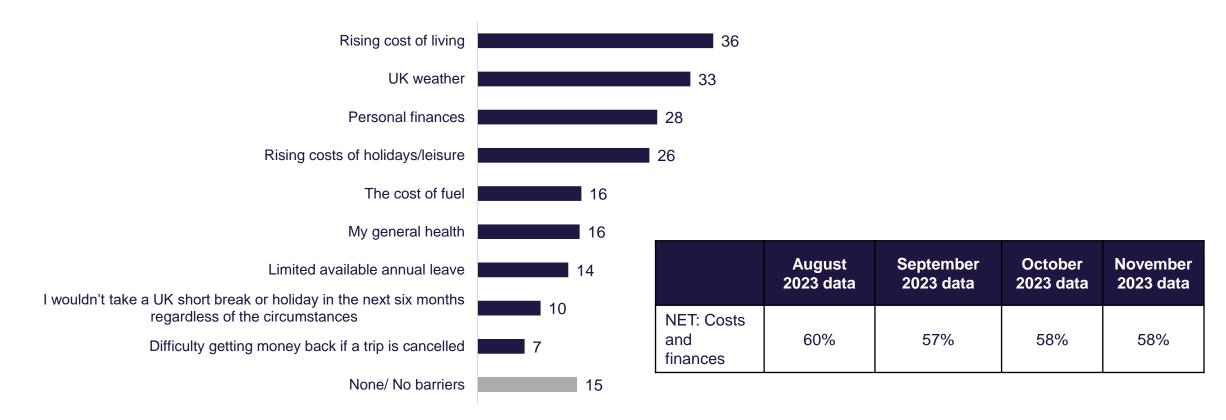
#### FOR THE FULL LIST OF REASONS, PLEASE SEE THE PUBLISHED TABLES.

Question: VB2j. Thinking of the next 12 months, how different do you think your short break/holiday choices will be compared to the last 12 months? Base: All respondents. November 2023 = 1,755. VB2k. Why are you more likely to choose a UK trip than an overseas trip? November 2023 = 545 VB2l. Why are you more likely to choose an overseas trip than a UK trip? November 2023 = 431



# The top potential barrier to taking overnight UK trips in the next 6 months is the 'rising cost of living' (36%), followed by 'UK weather' (33%) and 'personal finances' (28%)

Figure 10. Top 10 Barriers to taking an overnight UK trip in next 6 months, Percentage, November 2023, UK



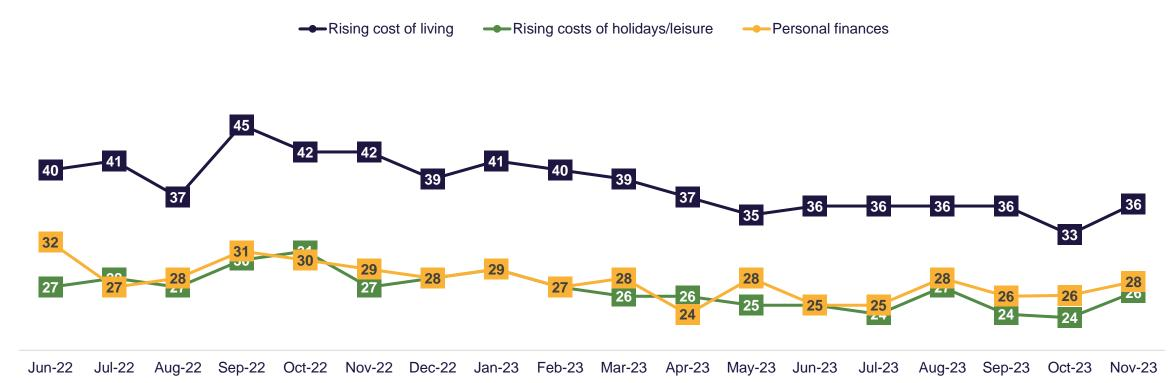
#### FOR THE FULL LIST OF BARRIERS, PLEASE SEE THE PUBLISHED TABLES.

Question: VB7b. Which, if any, of the following factors do you see as potential barriers to you taking a UK short break or holiday in the next six months? . Base: All asked each question. November 2023 = 1,755. \*NET: Cost and finances includes 'rising cost of living', 'personal finances', 'the cost of fuel', 'rising costs of holidays/leisure' and 'difficulty getting money back if a trip is cancelled'



# The 'rising cost of living' is the biggest financial barrier to taking an overnight domestic trip, back up to September 2023 levels after a dip in October

Figure 10b. <u>Perceived financial barriers</u> to an overnight trip in the UK in <u>next 6 months</u>, Wave-on-wave, Percentage, UK



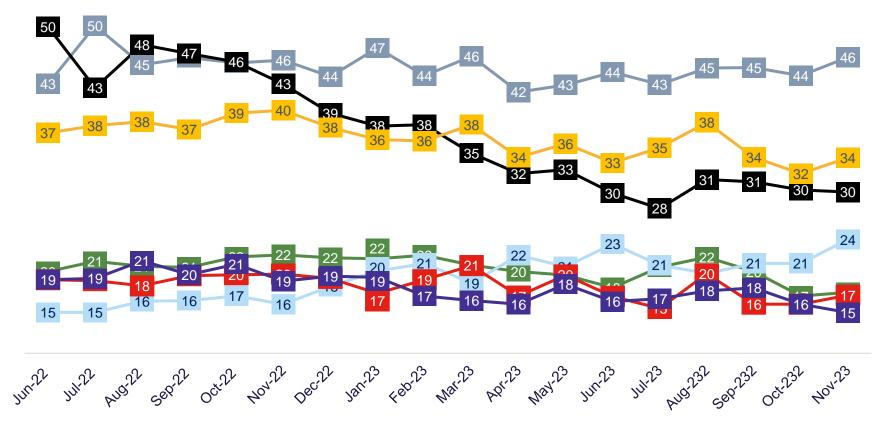
Question: VB7b. Which, if any, of the following factors do you see as potential barriers to you taking a UK short break or holiday in the next six months? Base: All asked each question. November 2023 = 1,755.



## Focusing on barriers related directly to the cost of a domestic overnight trip, the 'cost of accommodation' remains at the top, followed by 'cost of drinking/eating out'

#### Figure 12. Individual costs barrier to taking UK holidays and short breaks in next 6 months, Wave-on-wave, Percentage, UK

- Cost of accommodation
- ---Cost of fuel
- Cost of drinking/eating out
- Cost of visitor attractions
- None of these/No barriers
- Cost of activities
- Cost of public transport

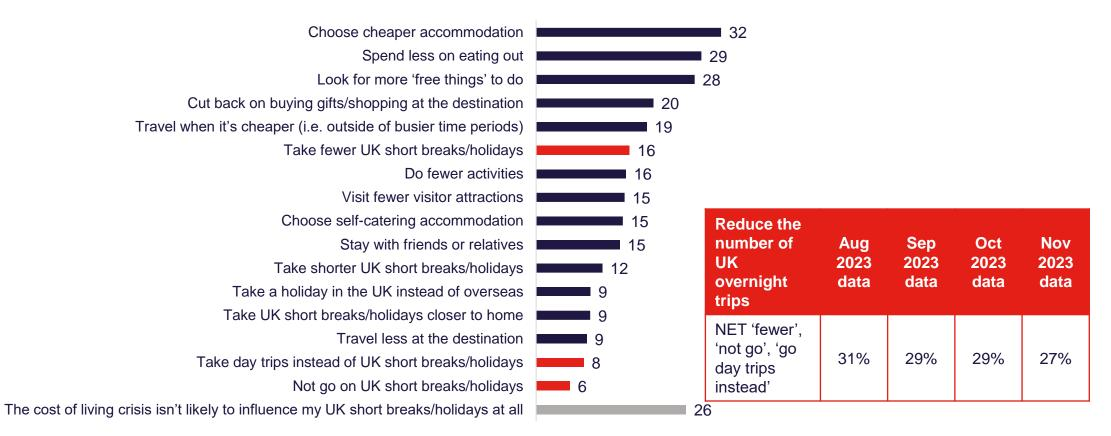




Question: VB7bii. Which, if any, of these costs are the main financial barriers to you taking a UK short break or holiday in the next six months? Base: November 2023 = 1,755.

# UK adults plan to cut their <u>overnight trip spending</u> mainly on accommodation, eating out and activities. 27% will cut the number of overnight trips they take

Figure 13a. 'Cost of living' impact on UK holidays and short breaks, Percentage, November 2023, UK, Full list





Question: VB7c. How, if at all, would you say the 'cost of living crisis' is likely to influence your UK short breaks or holidays in the next six months? Base: November 2023 = 1,755.

#### In terms of <u>UK day trips</u>, 29% of UK adults intend to look for more free things to do. 33% will reduce the number of day trips – in line with previous waves

#### Figure 13b. 'Cost of living' impact on day trips, Percentage, November 2023, UK, Full list



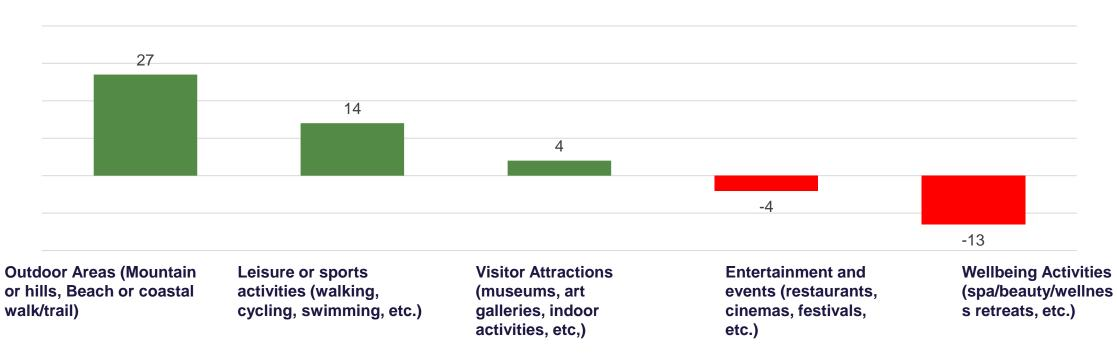
Reduce the	Aug	Sept	Oct	Nov
number of	2023	2023	2023	2023
day trips	data	data	data	data
NET 'fewer', 'not go on day trips'	34%	32%	33%	33%



Question: VB7Cii. How, if at all, would you say the 'cost of living crisis' is likely to influence your day trips in the next few months? Base: November 2023 = 1,755.

## Over the next 12 months, UK adults are more likely to visit outdoor areas and practice leisure or sports activities. They are less likely to attend entertainment or wellbeing activities

Figure 14. Leisure venues and activities more or less likely to visit/do compared to last 12 months, Net: 'more likely' minus 'Less likely', Percentage, UK, November 2023



Question: VB9ai. Thinking about your personal finances, which, if any, of these types of places in the UK are you more likely to visit in the next 12 months, compared to the last 12 months? VB9bi. Still thinking about your personal finances, which, if any, are you less likely to visit in the next 12 months compared to the last 12 months? VB10ai. Again thinking about your personal finances, which, if any, of these types of activities are you more likely to do in the next 12 months, compared to the last 12 months? VB10bi. And which, if any, are you less likely to do in the next 12 months, compared to the last 12 months? VB10bi. And which, if any, are you less likely to do in the next 12 months, compared to the last 12 months? VB10bi. And which, if any, are you less likely to do in the next 12 months compared to the last 12 months? VB10bi. And which, if any, are you less likely to do in the next 12 months compared to the last 12 months? VB10bi. And which, if any, are you less likely to do in the next 12 months compared to the last 12 months? VB10bi. And which, if any, are you less likely to do in the next 12 months compared to the last 12 months? VB10bi. And which, if any, are you less likely to do in the next 12 months compared to the last 12 months?



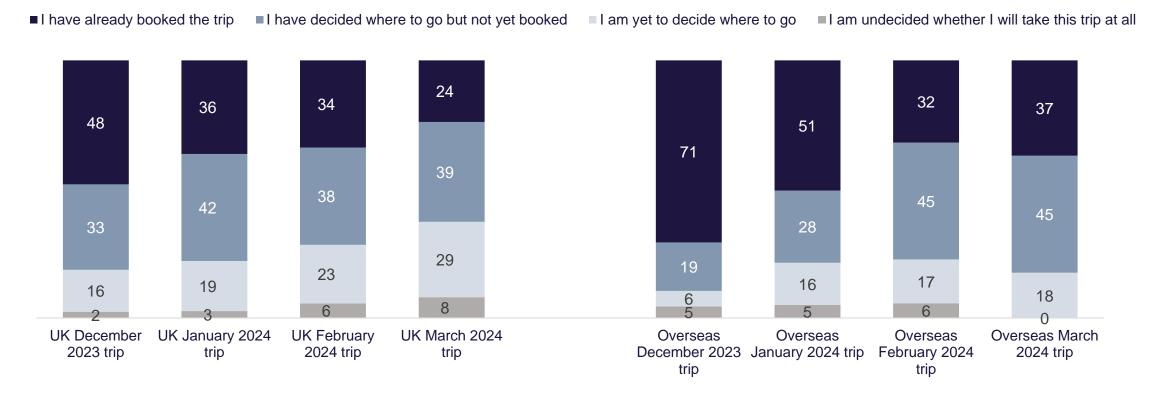


# 3. The Next Trip: Overnight and Day Trips



## 48% of UK adults have already booked their <u>domestic</u> trips for December, while 71% have already booked their <u>overseas</u> trips for the same month

Figure 15. Planning and booking the next intended UK and overseas overnight trip, Percentage, November 2023, UK

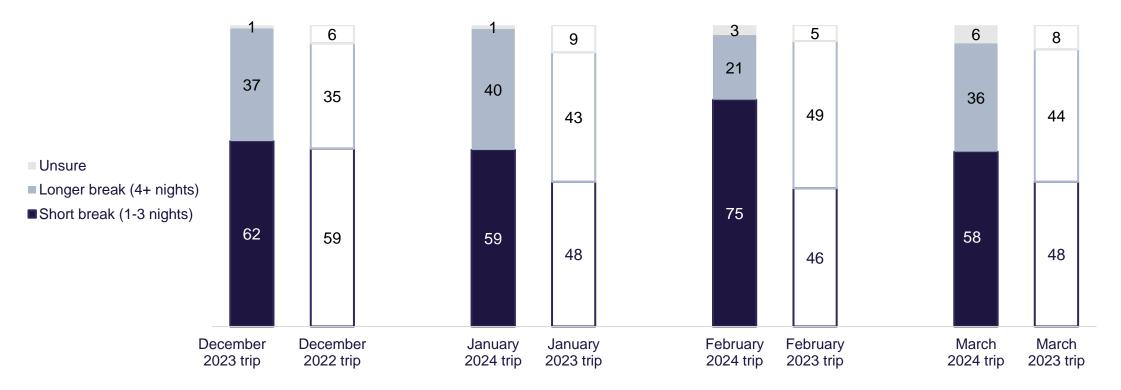


Question: VB2e. Which of the following best describes how close you are to booking your next overnight UK trip in <INSERT MONTH FROM VB2c(III)>? UK trip: December 2023 n = 217. January 2024 n = 106, February 2024 n = 115, March 2023 n = 117. VB2g. Which of the following best describes how close you are to booking your next overnight OVERSEAS trip in <INSERT MONTH FROM VB2c(III)>? Base: Overseas trip: December 2023 n = 93, January 2024 n = 83, February 2024 n = 78, March 2023 n = 64.



## Short breaks are more likely between December 2023 and March 2024 – this trend was not the same in 2022 with a greater proportion 'unsure'

Figure 17. Length of next UK holiday or short break by time period, Percentage, November 2023, UK



Question: QVB3. Is this next trip to <INSERT DESTINATION FROM VB4A> in <INSERT MONTH FROM VB2A> likely to be a short break (1-3 nights) or a holiday (4+ nights)? Base: All November 2023 respondents intending to take next holiday or short break in each time period: UK trip 2023-2024: December 2023 n = 217, January 2024 n = 106, February 2024 n = 115, March 2024 n = 117. BVa BDRC-

# As in 2022, London is the most preferred UK overnight destination in November-December and joint with the South West for January-March 2024.

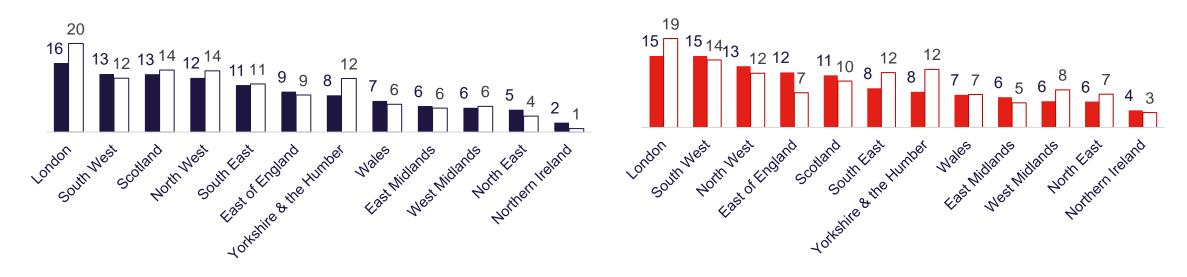
Figure 18. Where planning on staying on next UK overnight <u>trip in</u> <u>November to December 2023</u>, Percentage, October 2023 and November 2023, UK

October/November 2023 data

□ October/November 2022 data

Figure 19. Where planning on staying on next UK overnight <u>trip</u> <u>in January to March 2024</u>, Percentage, October 2023 and November 2023, UK

October/November 2023 data
 October/November 2022 data



Question: QVB4a. Where in the UK are you likely to stay on this next trip in <insert month>? Base: All October 2023 and November 2023 respondents planning on taking a holiday or short break in the UK between November to December 2022 n = 479, January to March 2023 n = 572, November to December 2023 n = 630 January to March 2024 n = 608. Note: Multiple choice question. Totals may exceed 100% as some respondents anticipate staying in more than one location.



## The top type of destination for overnight trips for both November-December 2023 and January-March 2024 is 'City or large town'

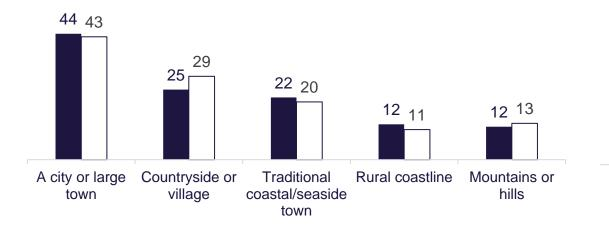
Figure 20. Types of destination for <u>trip in November to</u> <u>December 2023</u>, Percentage, October 2023 and November 2023, UK

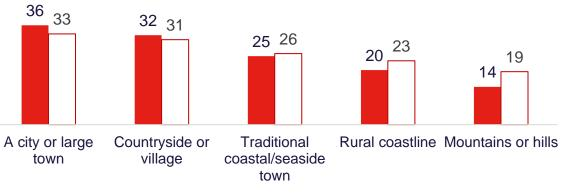
■ October/November 2023 data

□ October/November 2022 data

Figure 21. Types of destination for overnight <u>trip in January to</u> <u>March 2024</u>, Percentage, October 2023 and November 2023, UK

October/November 2023 data
 October/November 2022 data





Question: VB5. Which of the following best describes the main types of destinations you are likely to stay in during your next UK holiday or short break in <INSERT DESTINATION FROM VB4A> in <INSERT MONTH FROM VB2A>? Base: All October 2023 and November 2023 respondents planning on taking a holiday or short break in the UK between November to December 2022 n = 479, January to March 2023 n = 572, November to December 2023 n = 630, January to March 2024 n = 608.



# For both time periods, own car is the most common mode of travel, followed by train

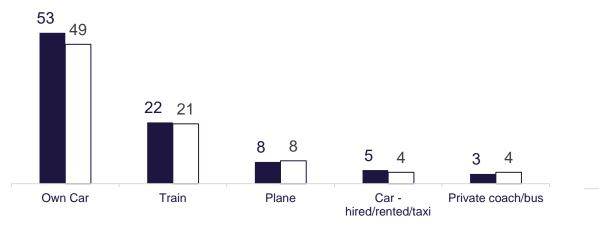
Figure 22. Top 5 main modes of travel to destination for <u>trip in</u> <u>November to December 2023</u>, Percentage, October 2023 and November 2023, UK

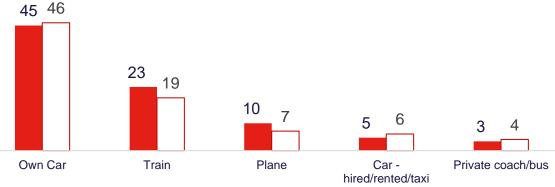
October/November 2023 data

□ October/November 2022 data

Figure 23. Top 5 main modes of travel to destination for overnight <u>trip in January to March 2024</u>, Percentage, October 2023 and November 2023, UK

October/November 2023 dataOctober/November 2022 data





#### FOR THE FULL LIST OF MODES OF TRANSPORT, PLEASE SEE THE PUBLISHED TABLES.

Question: VB4c. What do you anticipate being the main mode of travel to your next UK holiday or short break in <INSERT DESTINATION FROM VB4A> in <INSERT MONTH FROM VB2a>? Base: All October 2023 and November 2023 respondents planning on taking a holiday or short break in the UK between November to December 2022 n = 479, January to March 2023 n = 572, November to December 2023 n = 630, January to March 2024 n = 608.



# For the next overnight trip in both time periods, 'hotel / motel / inn' is the leading accommodation type

Figure 24. Top 10 accommodation types planning on staying in on next UK overnight <u>trip November to December 2023</u>, Percentage, October 2023 and November 2023, UK

Your second home / Timeshare

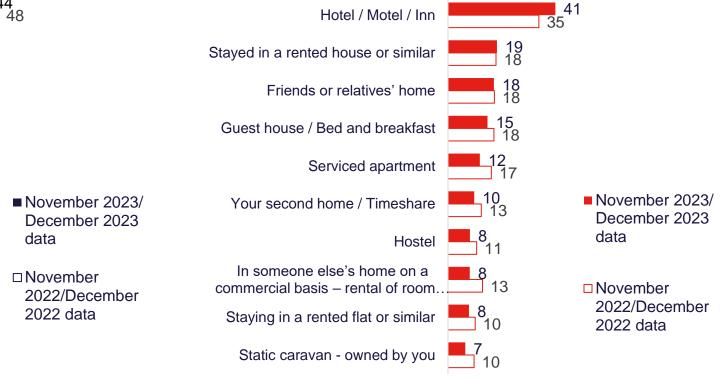
Static caravan - not owned by you

In someone else's home on a commercial

basis – rental of full property

Hotel / Motel / Inn Friends or relatives' home Stayed in a rented house or similar Guest house / Bed and breakfast Serviced apartment Staying in a rented flat or similar 

Figure 25. Top 10 accommodation types planning on staying in on next UK overnight <u>trip in January to March 2024</u>, Percentage, October 2023 and November 2023, UK



FOR THE FULL LIST OF ACCOMMODATION TYPES, PLEASE SEE THE PUBLISHED TABLES.

Hostel

Question: VB6a. What type/s of accommodation do you expect to be staying in during your next UK holiday or short break in <INSERT DESTINATION FROM VB4A> in <INSERT MONTH FROM VB2A>? Base: All October 2023 and November 2023 respondents planning on taking a holiday or short break in the UK between November to December 2022 n = 479, January to March 2023 n = 572, November to December 2023 n = 630, January to March 2024 n = 608.



## 'Partner' is the most common companion on a trip during both time periods, followed by 'child, grandchild or young adult'

Figure 26. Visitor party make-up for <u>trip in November to</u> <u>December 2023</u>, Percentage, October 2023 and November 2023, UK

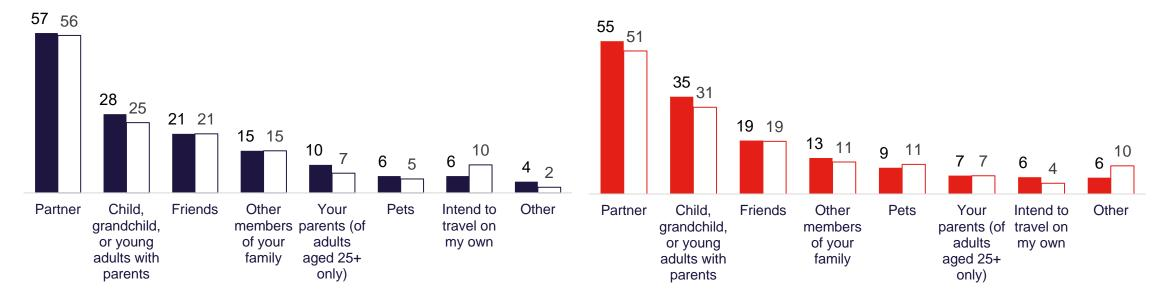
October/November 2023 data

□ October/November 2022 data

Figure 27. Visitor party make-up for <u>trips taken from trip in in</u> <u>January to March 2024</u>, Percentage, October 2023 and November 2023, UK

October/November 2023 data

October/November 2022 data



Question: QVB4d. With whom are you likely to spend your next UK holiday or short break in <INSERT DESTINATION FROM VB4A> in <INSERT MONTH FROM VB2a> ? Base: All October 2023 and November 2023 respondents planning on taking a holiday or short break in the UK between November to December 2022 n = 479, January to March 2023 n = 572, November to December 2023 n = 630, January to March 2024 n = 608.



## The top motivation for overnight trips in both time periods is 'family time or time with my partner', followed by getting 'away from it all and have a rest'

## Figure 28. Motivations for UK holidays and short breaks <u>in November-December 2023</u>, Percentage, November 2023, UK, Full list

Figure 29. Motivations for UK holidays and short breaks <u>in January-March 2024</u>, Percentage, November 2023, UK, Full list



isitEngland<sup>®</sup> 29

Family time or time with my partner To get away from it all and have a rest To experience excitement or fun To spend time with friends To celebrate a special occasion, such as... To travel somewhere new 14 To connect with nature / be outdoors 14 To learn something new C For an active holiday, with exercise or sport To go somewhere where there was great food 9 Because of a particular interest (e.g. sport,... 8 For adventure or a challenge To go somewhere luxurious where I could... Other (please specify) 5 For a technology detox 4

Question: VB6fii. Which of the following best describe your motivation/s for this trip?

Base: All November respondents planning on taking a holiday or short break in the UK between November to December 2023 n = 329, January to March 2024 n = 338. Note: Multiple choice question. Totals may exceed 100%.

35

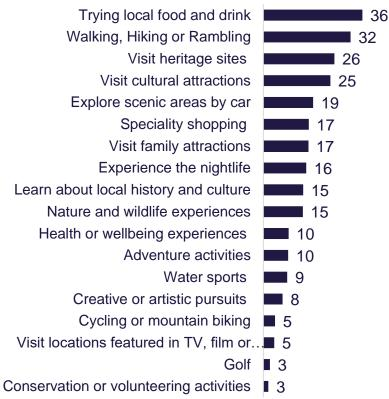
23

22

19

## In both time periods, the top activity will be 'trying local food and drink'

#### Figure 30. Activities for UK holidays and short breaks, <u>in</u> <u>November -December 2023</u>, Percentage, November 2023, UK, Full list



#### Figure 31. Activities for UK holidays and short breaks <u>in</u> January-March 2024, Percentage, November 2023, UK, Full list



Question: VB6fiii. Which, if any, of these activities are you likely to do on your next UK short break or holiday in <INSERT MONTH FROM VB2A>? Base: All November respondents planning on taking a holiday or short break in the UK between November to December 2023 n = 329, January to March 2024 n = 338. Note: Multiple choice question. Totals may exceed 100%.



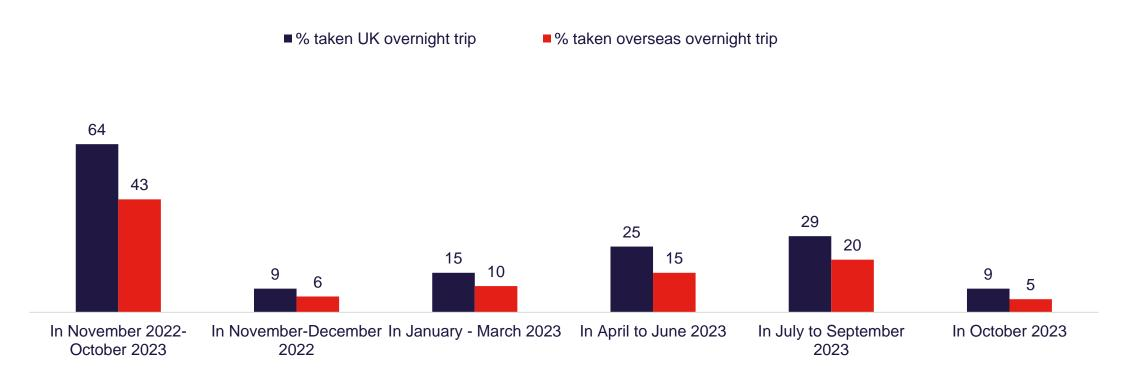


# 4. Past UK and Overseas Trips



## Two thirds (64%) have taken a UK overnight trip between November 2022 and October 2023, while 43% have taken an overseas overnight trip during the same time period

Figure 32. Proportion UK adult population who have taken an overnight UK or overseas trip in below time period, Percentage, November 2023, UK

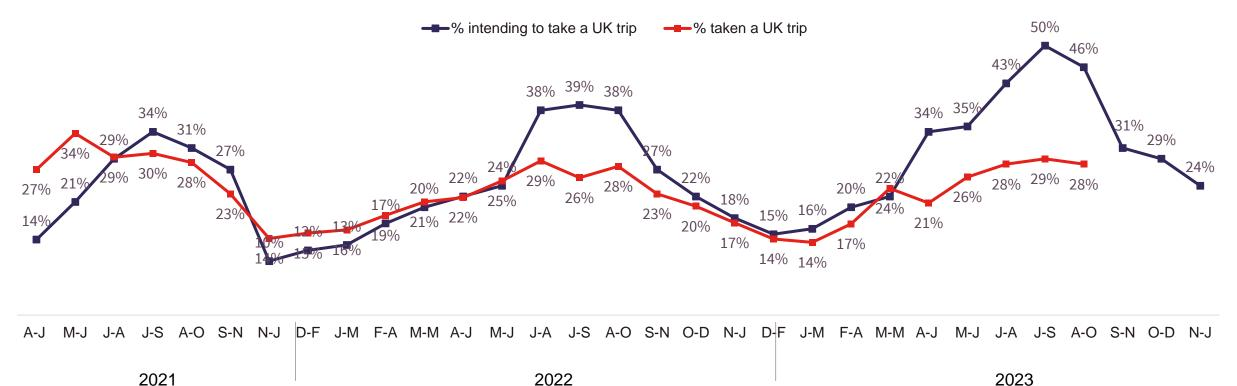


Question: VB13a/f. Now reflecting on your recent behaviour, have you taken an overnight short break or holiday in the UK/overseas in the last 12 months? VB13a2/g. In which of these months have you taken an overnight short break or holiday in the UK in the last 12 months? Base: All respondents. November 2023 = 1,755. Multiple choice guestion. Totals may exceed 100% as some respondents anticipate taking more than one trip



## 28% of respondents went on a domestic overnight trip between August and October 2023, compared to 46% who had previously intended to do so

Figure 32b. Incidence of UK short breaks or holidays intended within next 3 month and taken in last 3 months of UK adult population, Percentage, November 2023, UK



VB2a. Thinking of the next UK/overseas holiday or short break you are likely to take, when are you likely to plan, book and go on this trip? VB13a: Now reflecting on your recent behaviour, have you taken an overnight short break or holiday in the UK in the last 12 months? Base: All UK respondents = 1755. Data

shows the proportion intending to take a trip within the next 3 months – this will not account for intentions established less than 3 months ahead of trip date – and trips taken. Actual trips taken is only available from April 2021 up to October 2023.



## The South West was the most popular destination for domestic trips in the past three months and the main purpose was for holiday/leisure

Figure 33. Destination of overnight trips taken in UK in the past three months, Percentage, November 2023, UK





Question: VB13c. Where in the UK did you stay on your most recent trip in <INSERT MOST RECENT MONTH>? VB13e. And which of the following best describe the purpose/s of your most recent trip in <INSERT MOST RECENT MONTH >?

Base: All November 2023 respondents that took an overnight trips in the last three months n=494

Note: Multiple choice questions. Totals may exceed 100% as some respondents stayed in more than one location or travelled for more than one purpose





# **5. Overnight Business Trip Intentions** (November 2023 data)

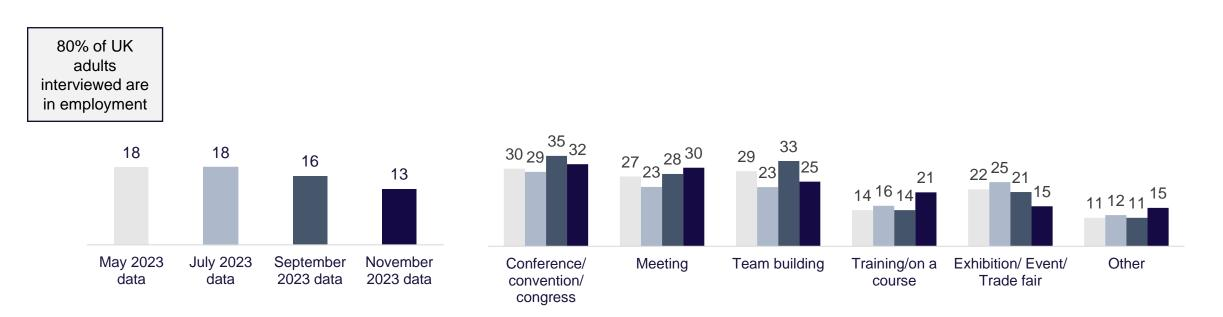


Note: \* Overnight Business Trip Intentions questions are asked every second month

## 13% of UK adults in employment plan on taking an overnight business trip in the next 3 months. 'Conference' is the leading reason (32%), followed by 'Meeting' (at 30%)

Figure 35. Proportion anticipating an overnight business trip in next 3 months, Percentage, November 2023, <u>UK adults in</u> <u>employment</u> Figure 36. Reasons for taking an overnight business trip in next 3 months, Percentage, November 2023, UK adults in employment planning a trip

May 2023 data July 2023 data September 2023 data November 2023 data



Question: VB14a. Now looking ahead again, are you intending to take any overnight business trips in the UK in the next three months? Please only answer yes if the overnight business trips are not a feature of your job. For example, if you are a long-distance lorry driver, airline crew or delivery service, an overnight stay would be a feature of the job so you would answer 'no'. Please also answer 'no' if your only overnight business trip is a regular trip to your main place of work (e.g. a weekly or monthly trip to your office).Multiple choice question. Totals may exceed 100% as some respondents anticipate more than one business reason. VB14b: What would be the main reason for this overnight business trip? Base: November 2023 respondents currently in employment n = 1,755. All taking a business trip n=222.





# Methodology & Further Data



# Methodology

- This report presents findings from the November 2023 wave of the Domestic Sentiment Tracker, with comparisons to previous months where appropriate.
- The survey is conducted online, among a sample of the UK adult population.
- In the first stage, a nationally representative core sample of 1,500 is recruited and interviewed. This sample is then 'boosted' for Wales and Scotland to ensure sufficient base sizes for separate nation analysis. The data are then weighted to make the sample representative of the UK overall and within each nation.

#### PLEASE NOTE:

- The current 6th phase of this project started in April 2023 and will run until March 2024.
- With this newly commissioned phase, the questionnaire was updated to address the cost of living crisis' impact on trips intentions. It also covers the preference for domestic vs overseas overnight trips.
- Please note that because of the questionnaire updates, some questions are not comparable between this 6<sup>th</sup> phase and the previous phases / waves.



## **Master Data Table**

- The full data tables are published on the VisitBritain website alongside this report and questions' data not shown in this report are available to view there: <a href="https://www.visitbritain.org/domestic-sentiment-tracker">https://www.visitbritain.org/domestic-sentiment-tracker</a>
  - Extra questions available in the tables are:
  - VB1b. Likely to spend more, less or about the same on holidays in the next 12 months, vs last 12 months
  - VB9a/b. More/Less likely to visit leisure places in the UK in the next 12 months, vs last 12 months
  - VB10a/b. More/Less likely to conduct leisure activities in the UK in the next 12 months, vs last 12 months
- To access a .csv file of the data contained within the charts, please open this report with Adobe Reader.
  When you have done so, navigate to the left-hand side of the page to the attachments area, symbolised by a paperclip icon, and click on the file to open the attachment.



